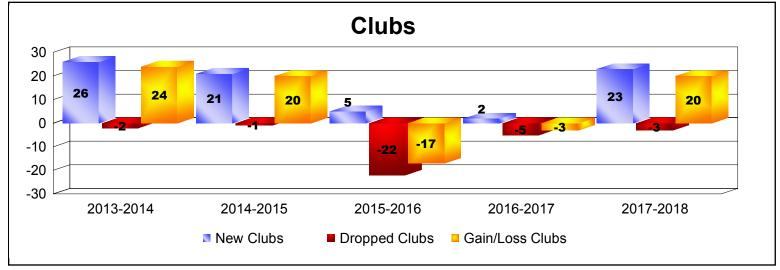
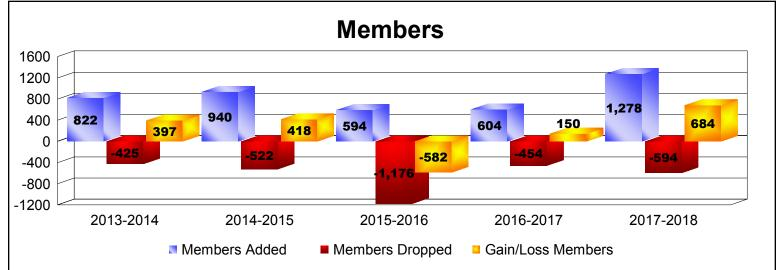
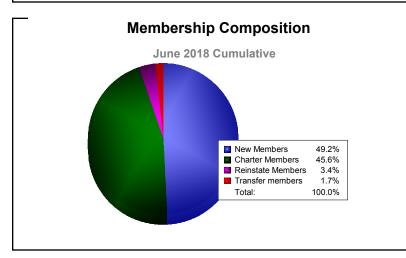
District 305 N2

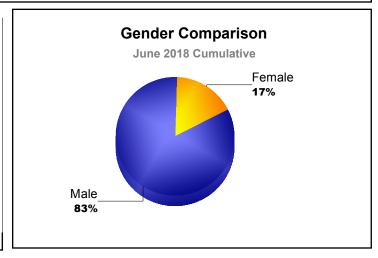
As of June 2018 Cumulative

Year	New Clubs	Dropped Clubs	Gain/ Loss Clubs	New Members	Charter Members	Reinstate Members	Transfer Members	Total Member Added	Total Members Dropped	Gain/ Loss Members
2013-2014	26	-2	24	195	588	31	8	822	-425	397
2014-2015	21	-1	20	445	471	13	11	940	-522	418
2015-2016	5	-22	-17	313	187	52	42	594	-1176	-582
2016-2017	2	-5	-3	452	89	47	16	604	-454	150
2017-2018	23	-3	20	629	583	44	22	1278	-594	684
Average	15	-7	9	407	384	37	20	848	-634	213









MBR0065 Page 1 of 1 8/27/2018 9:28:10AM